

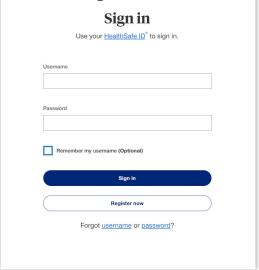
Dependent enrollment is available:

- Once the primary enrollment information has been submitted and is loaded into the UnitedHealthcare Student Resources system
- During the open enrollment period



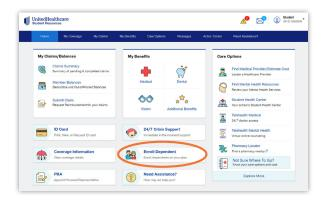
Visit uhcsr.com/myaccount to login using your HealthSafe ID.







During the open enrollment period, you will see the Enroll Dependent option on your desktop or mobile device.



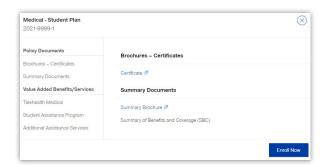


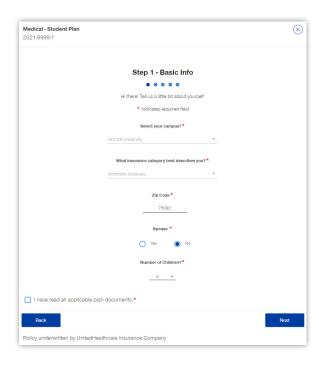


After reviewing the policy materials, click **Enroll Now**.



Enter your spouse's or dependent's basic information and click **Next**.



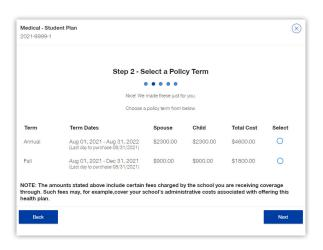


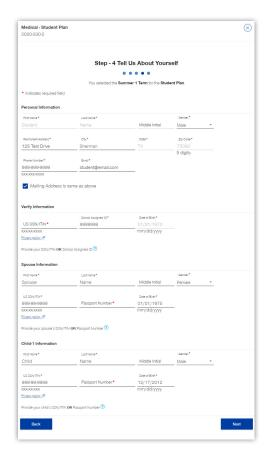


Select the policy period that you wish to enroll in and click **Next**.



Provide your spouse's or dependent's information (if applicable) and click **Next**.



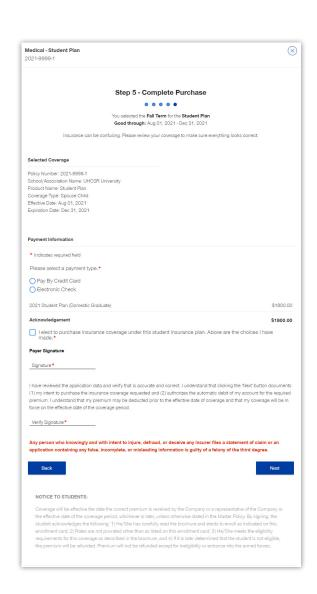




Select payment information, confirm purchase, electronically sign and click **Next**.



Print and/or save your purchase confirmation for your records.





Questions?

Contact Customer Service at customerservice@uhcsr.com or call 1-800-767-7000.

UnitedHealthcare Student Resources does not discriminate on the basis of race, color, national origin, sex, age or disability in health programs and activities.

ATTENTION: Language assistance services, free of charge, are available to you. Please call 1-866-260-2723.

ATENCIÓN: Usted tiene a su disposición servicios de asistencia en otros idiomas, sin cargo. Llame al 1-866-260-2723.

注意:免费提供语言协助服务。請致電 1-866-260-2723。

